



# TGL AND TGLJ – TEMPERATURE SENSORS WITH A CABLE AND METAL CASE

K07.05en

#### **DESCRIPTION AND APPLICATION**

These temperature sensors are designed to measure the temperature of gaseous and liquid substances. The maximum temperature range of use of the sensors is -40 to 105 °C. The lead-in cable is a PVC type with insulation up to 80 °C with shielding up to 105 °C without shielding. The diameter of the case also enables the encasement of special temperature sensors — KTY, SMT 160, DS 18B20, TSiC etc. In combination with the stainless steel thermowell JTG 8, the sensor can be used for measuring the temperature in pipelines, as well as a pressure device as defined in Government Regulation No. 26/2003 Coll., as amended. The sensors are designed for universal use, the method of use must be chosen with regard to the temperature and chemical resistance of the case and lead-in cable.



- stainless steel thermowell JTG 8
- screw with collet or cutting rings if different lengths of stem immersion of the temperature sensor are set
- connectors

### DECLARATION, CERTIFICATES, CALIBRATION

Manufacturer provides EU Declaration of Conformity.

**Calibration** — The final metrological inspection — comparison with standards or working instruments — is carried out for all the products. Continuity of the standards and working measuring instruments is ensured within the meaning of the Section 5 of Act no.505/1990 on metrology. The manufacturer offers a possibility to supply the sensors calibrated in SENSIT s.r.o.'s laboratory (according to requirements of the EN ISO/IEC 17025 standard) or in an Accredited laboratory.

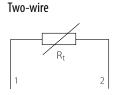
#### **SPECIFICATIONS**

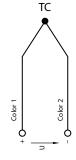
Sensor type	TGL	TGLJ
Use	general	for JTG 8 thermowell
Measuring range	-40 to $105$ °C (can be limited by the type of cable)	
Type of sensing element	all types (Pt 100, Pt 1000, Ni 1000, Ni 10000, Ni 2226=T1, NTC, PTC, KTY, TSiC, DALLAS, TC K, TC J, TC T and so on)	
Ingress protection	IP 67 in accordance with EN 60529, as amended	
Case material	stainless steel DIN 1.4301, DIN 1.4571	
Diameter of the case	5.8 mm	
Length of case L	40 mm and 60 mm	
Lead-in cable	PVC shielded 2 x 0.34 mm <sup>2</sup> or 4 x 0.25 mm <sup>2</sup> (-40 to 80 °C) PVC unshielded 2 x 0.35 mm <sup>2</sup> or 4 x 0.35 mm <sup>2</sup> (-40 to 105 °C)	
Wire resistance	0.11 $\Omega$ for 1 m of cable for 2-wire connection	
Time response	$\tau_{0.5}$ < 7 s (in flowing water at 0.4 m.s <sup>-1</sup> )	$\tau_{0.5}$ < 45 s (in flowing water at 0.4 m.s <sup>-1</sup> )

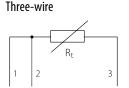
Note: Certain technical specifications of thermocouple sensors (lead wires, IP rating, etc.) may differ with different types.

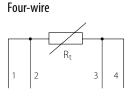


#### WIRING DIAGRAM



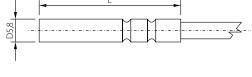


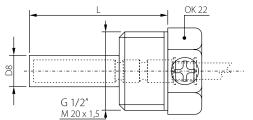




#### **DIMENSIONAL DRAFT**

TGLJ sensor + JTG8 thermowell







## MODIFICATION AND CUSTOMIZATION

- possibility to encase two sensing elements
- **a** accuracy class A (with the exception of sensors Ni 10000/5000, Ni 10000/6180, T1 = Ni 2226, thermistor NTC 20 k $\Omega$ )
- possibility of three or four-wire connection
- possibility of encasing non-standard temperature sensors (DALLAS, TSiC, KTY, SMT, etc.)
- possibility of ingress protection IP 68 (1 bar)





