B1

IB and IS series

Sealed pushbutton switches - bushing Ø 12 mm - momentary

Distinctive features and specifications

UG1410-A-R1





☐ Snap-in and threaded bushing models

☐ Compact, light in weight

- Behind-panel depth of 13 mm (.512) only
- 50 % reduction in weight compared to metallic models
- ☐ Tactile feedback
- ☐ Sealed to IP67 (IS series) or IP54 (IB series)

ENVIRONMENTAL SPECIFICATIONS

- Front panel sealing according to IEC 60529: IP67 (IS) or IP54 (IB)
- Shock resistance: 100 g according to IEC 512-4, test 6c
 Vibration resistance: 10-500 Hz 10 g according to IEC 512-4, test 6d
 Salt spray: IEC 512-6, test 11f
- Operating temperature : -40°C to +85°C

ELECTRICAL SPECIFICATIONS

- Max. current/voltage rating with resistive load : 400mA 32VAC - 100mA 48VDC
- Initial contact resistance : $50 \text{ m}\Omega$ max.
- Insulation resistance : 1 G Ω min. at 500VDC
- Dielectric strength: 1.000 Vrms
- Electrical life at full load: 500.000 cycles

GENERAL SPECIFICATIONS

- Panel thickness:
 - IB series: 0,8 mm (.031) min. 1,8 mm (.071) max.
 - IS series: 1,5 mm (.059) min. 4 mm (.157) max.
- Total travel : 1,7 mm (.066) +/- 0,3 mm
- Typical operating force: 4N +/- 3N
- Low level or mechanical life: 1.000.000 cycles
- Torque (applied to nut): 1 Nm max. with metal nut U166
 - 1,5 Nm max. with plastic nut U4248
- Soldering: 300°C max. for 3 seconds

Panel mounting: see next pages.

MATERIALS

- Case: thermoplastic UL94-V0
- Actuator : polyamide 6/6Bushing/bezel : polyamide 6/6
- Contacts : silver, gold plated
- Terminal seal : epoxy

AGENCY APPROVAL



2A 125VAC/250VAC File E83438

Availability: consult factory for details of approved models.

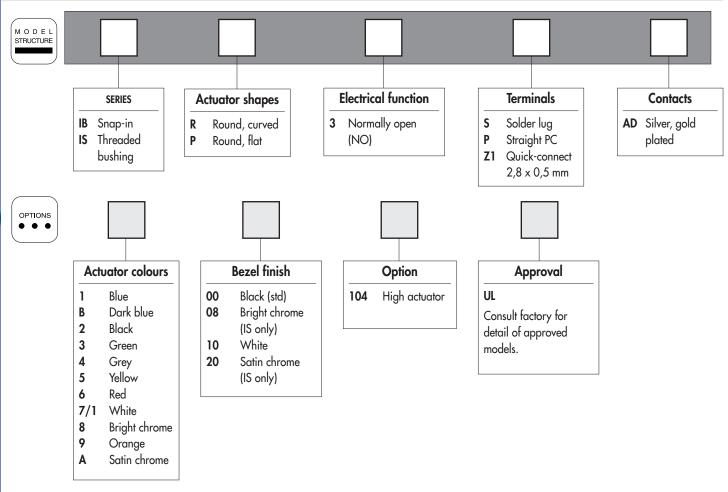
Marking: to order switches marked UL, complete approrpiate box of ordering format.

> Example of custom switch: see end of the series.

IB and IS series

Sealed pushbutton switches - bushing Ø 12 mm - momentary

Overview



ABOUT THIS SERIES

On the following pages, you will find successively:

- model structure of switches and options in the same order as in above chart

Dimensions: first dimensions are in mm while inches are shown as bracketed numbers.



NOTICE: please note that not all combinations of above numbers are available. Refer to the following pages for further information.



A sealing boot is available to protect the switches against frost and sand. It is presented after the IA series and in section H.



Mounting accessories: Standard hardware supplied: 1 flat seal (IB series)

1 metal hex nut 14 mm (.551) across flats, part number U166, and 1 flat seal (IS series).

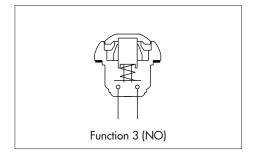
Plastic nut 17 mm (.669) across flats, thickness 4 mm (.157) available on request. Part number U4248.



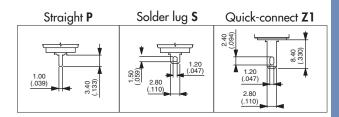
Packaging unit: 50 pieces

IB and IS series

Sealed pushbutton switches - bushing Ø 12 mm - momentary

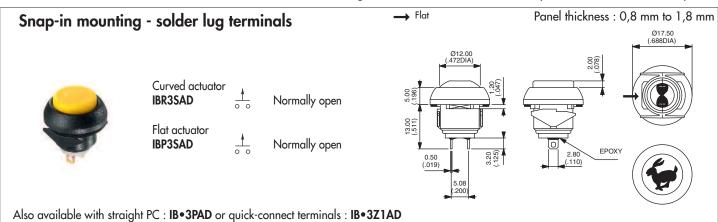


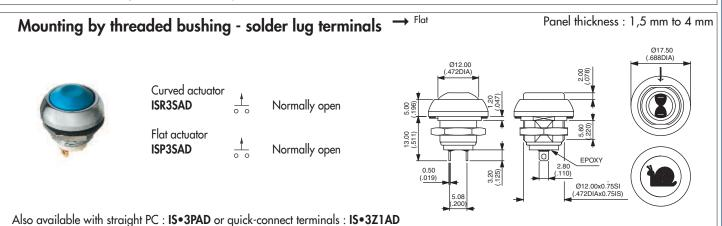
- Ten actuator colours
- Curved or flat actuator
- Antirotation bushing





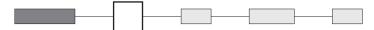
Actuator marking available on IBP and ISP models (symbol 10 mm max.). On request.





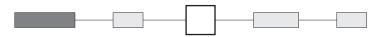
ACTUATOR COLOURS

Actuator marking available on IBP and ISP models (symbol 10 mm max.). On request.



1 : blue - B : dark blue - 2 : black - 3 : green - 4 : grey - 5 : yellow - 6 : red - 7/1 : white - 8 : bright chrome 9 : orange - A : satin chrome

BUSHING AND BEZEL FINISH



00 : Black (standard)

08: Bright chrome (IS series only)

10 : White

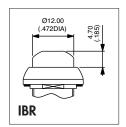
20: Satin chrome (IS series only)

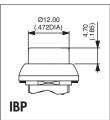
Sealed pushbutton switches - bushing Ø 12 mm - momentary

ACTUATOR OPTION



104: High actuator





APPROVAL

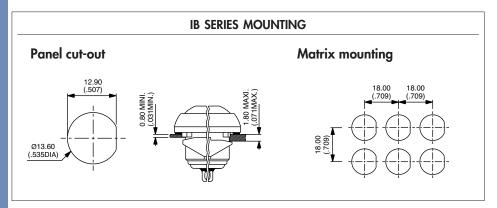


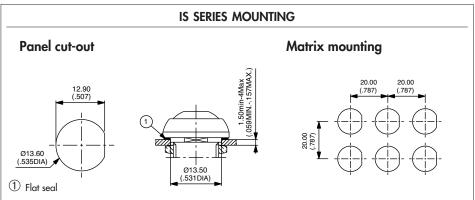
UL

B1

Availability: consult factory for details of approved models.

Marking: to order switches marked UL, complete above box with "UL".





Example of custom switch



- Painted bushing and actuator, soft feel
- Flying leads (55 mm) + connector
- Overmolded rear part

ISR3FADB22X1248-01