## 54142012

### IX series

Pushbutton switches for harsh environments • bushing Ø 12 mm • momentary NO & NC/NO



#### **DISTINCTIVE FEATURES**

Backlighted marking in a compact case Strong tactile feedback NO or NC/NO

High sealing level, no space between actuator and bushing (IP67/IP69K)



### **ENVIRONMENTAL SPECIFICATIONS**

- Operating and storage temperature : -40 °C to +85 °C (-40 °F to +185 °F)
- Front panel sealing: IP67 according to IEC 60529, IP69K according to DIN 40050-9
- Shock resistance: 100 g according to IEC 512-4, test 6c
- Salt spray: IEC 512-6, test 11f



### **ELECTRICAL SPECIFICATIONS**

- Max. current/voltage rating with resistive load:
- Gold plated contact (0):

100 mA 28 VDC, 1,000,000 cycles

- Silver contact (1):

2 A 28 VDC, 100,000 cycles

- Initial contact resistance : 100 m $\Omega$  max.
- Insulation resistance : 1  $\text{G}\Omega$  min. at 500 VDC
- Dielectric strength: 1,500 Vrms
- Contact bounce : 10 ms





LED COMPONENT SPECIFICATI			ONENT SPECIFICATIONS
LED color	Forward current	Typ. forward voltage	Max. forward voltage
Red (R)	20 mA	1.9 V	2.5 V
Yellow (Y)	20 mA	2.3 V	2.8 V
Green (G)	20 mA	4 V	4.5 V
Blue (B)	20 mA	3.2 V	3.7 V
White (W)	20 mA	3.3 V	4 V
Red/green (F)	20 mA	Red: 2 V / green: 3.2 V	Red: 2.8 V / green: 3.7 V

For W terminals, current has

to be limited to 400 mA.

A resistor must be series-connected by the user. Resistor value = supply voltage - LED forward voltage

LED forward current

The company reserves the right to change specifications without notice.

Pushbutton switches for harsh environments • bushing Ø 12 mm • momentary NO & NC/NO



#### **GENERAL SPECIFICATIONS**

• Panel thickness: 2 to 8 mm

• Total travel : 2 mm (.078) ± 0.3 mm

• Typical operating force: 7 N ± 2 N

• Low level/mech. life: 1,000,000 cycles

• Torque: 0.55 Nm (0.6 Nm max.) applied to nut

• Soldering: 320 °C (608 °F) max. for 3 sec.



### **MATERIALS**

• Case: thermoplastic UL94-V0

• Actuator : silicone

• Bushing: ABS UL94 HB

• Contacts:

0: brass, gold plated

1: silver

• Output wires: AWG24, section 0.23 mm<sup>2</sup> - 500 mm

• Terminal seal: epoxy

APEM products may be recycled at end-of-life for the re-claiming of valuable metal components.



#### CONNECTIONS

WIRES TERMINALS

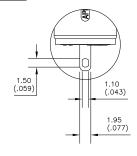
• Contact NO: black color / Contact NC: blue color

• LED: +: red color

-: white color



#### **TERMINALS**

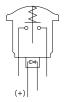


Solder lug  ${\bf S}$ 



### **ELECTRICAL FUNCTION**

ILLUMINATED MODELS





Function 3 (NO)

Function 5 (NC/NO)

#### NON-ILLUMINATED MODELS





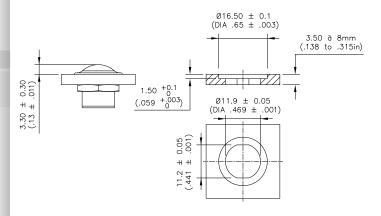
Function 3 (NO)

Function 5 (NC/NO)



#### **MOUNTING**

RECOMMENDED PANEL CUT-OUT (IP69K)

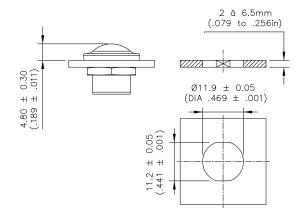


Pushbutton switches for harsh environments • bushing Ø 12 mm • momentary NO & NC/NO

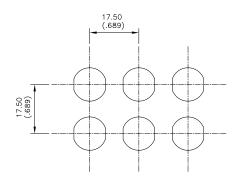


### MOUNTING (CONTINUED)

OTHER PANEL CUT-OUT



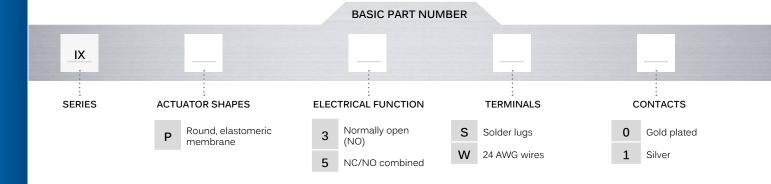
MATRIX MOUNTING

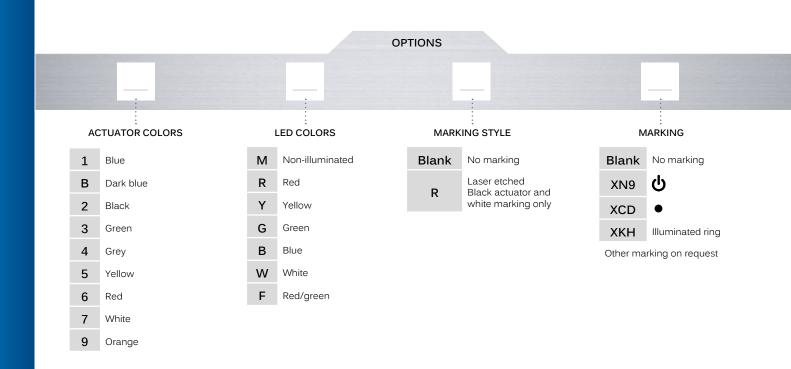


Pushbutton switches for harsh environments • bushing Ø 12 mm • momentary NO & NC/NO



### **BUILD YOUR PART NUMBER**







### **ABOUT THIS SERIES**

On the following pages, you will find successively basic part numbers of switches and options in the same order as in above chart.

- Notice: please note that not all combinations of above numbers are available. Refer to the following pages for further information.
- Mounting accessories: Standard hardware supplied: 1 hex nut 14 mm (.551) across flats.

# APEM

### IX series

Pushbutton switches for harsh environments • bushing Ø 12 mm • momentary NO & NC/NO

#### SOLDER LUG TERMINALS NON-ILLUMINATED - NO



IXP3S••M

#### SOLDER LUG TERMINALS NON-ILLUMINATED - NC/NO



IXP5S••M

### SOLDER LUG TERMINALS ILLUMINATED - NC/NO

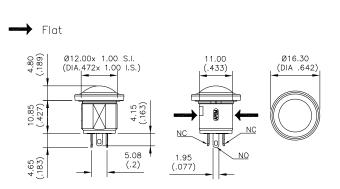


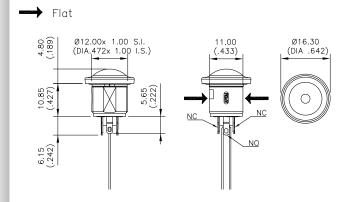
IXP5S

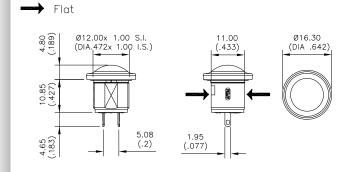
### FLYING LEAD TERMINALS ILLUMINATED - NC/NO

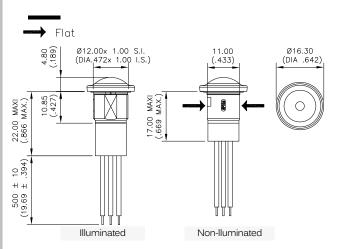


IXP5W









Pushbutton switches for harsh environments • bushing Ø 12 mm • momentary NO & NC/NO

ACTUATOR COLORS				
BASIC P/N				
1Blue5YellowBDark blue6Red2Black7White3Green9Orange4Grey				
LED COLORS				
BASIC P/N				
M Non-illuminated R Red Y Yellow G Green B Blue W White F Red/green				
MARKING STYLE				
BASIC P/N				
Blank No marking R Laser etched - Black actuator and white marking only				
MARKING				
BASIC P/N				
Blank No Marking  XN9				
Other marking on request				